community partnerships

January 1 to December 31, 2023

Who We Serve



\$6.9M **Total Giving**



Investment Grants



\$3.2M Corporate Giving (direct and in-kind)



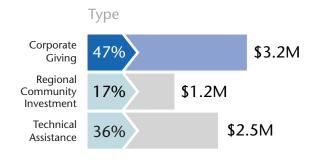
\$2.5M Technical Assistance Investment

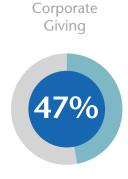




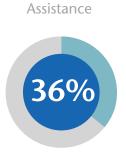
1,361 **Hours Supported**

Investment by Type



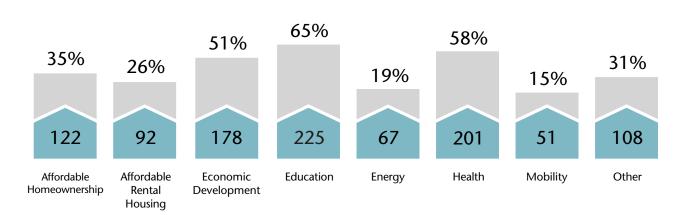






Technical

Corporate Giving Recipient Areas of Focus



348 Unique Organizations Organizations can select multiple areas of focus

Small-scale Housing Technical Assistance



\$274,335

1,361 **Total Hours**

in Rural Areas

Projects Supported

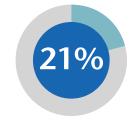
Neuro-inclusive **Projects Supported**



Total Organizations Supported

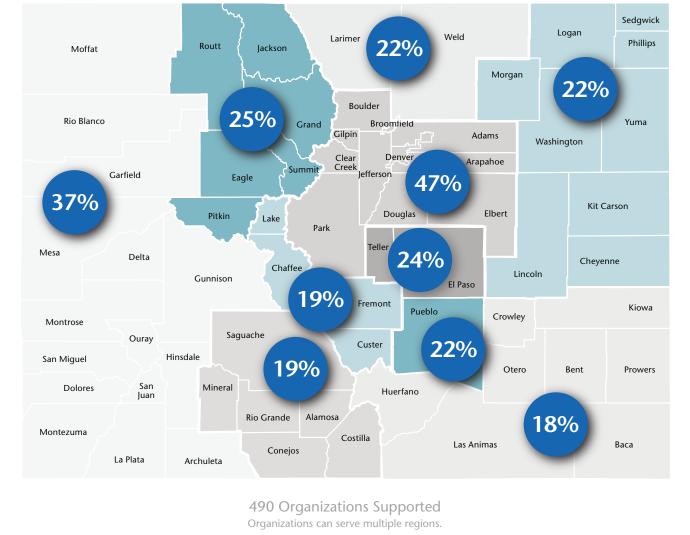
Average Hours Per Project





chfa investment

Areas Served by Organizations Supported



Percent

of Total

Denver Metro	205	47%	Pueblo	95	22%
El Paso/Teller	103	24%	San Luis Valley	81	19%
Larimer/Weld	94	22%	Southeast	76	18%
Mountain Rural/Resort	107	25%	Upper Arkansas Valley	84	19%
Northeast	97	22%	Western Slope	158	37%

Data accessed February 2024. 800.877.chfa (2432)

800.659.2656 tdd

Number of

Organizations

www.chfainfo.com With respect to its programs, services, activities, and employment practices, Colorado Housing and Finance Authority prohibits unlawful discrimination against applicants or employees on the basis of age 40 years and over, race, sex, sexual orientation, gender identity, gender expression, color, religion, national origin, disability, military status, genetic information, martial status or any other status protected by applicable federal, state or local law. Requests for reasonable accommodation, the provision of auxiliary aids, or any complaints alleging violation of this hondiscrimination policy should be directed to the Nondiscrimination Coordinator, 1.800.877.2432, TDD/TTY 800.559.2565, CHFA, 1981 Black Street, Denver, Colorado 80202-1272, available weekdays 8:00am to 5:00pm.



Number of

Organizations

Percent

of Total



colorado housing and finance authority